

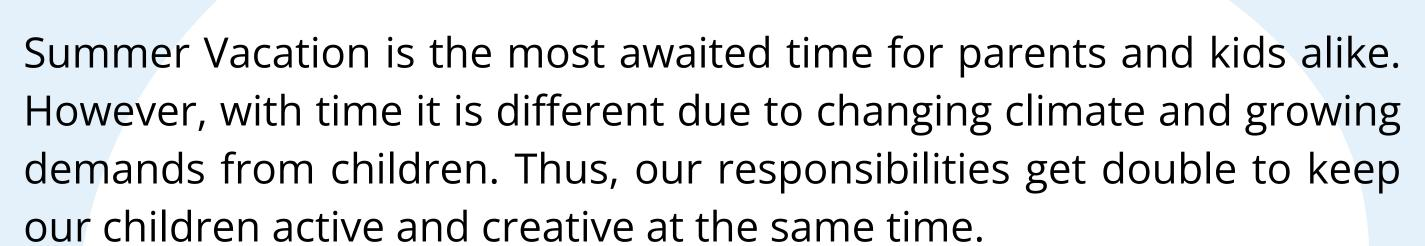
# DAV CENTENARY PUBLIC SCHOOL JAIPUR

## Holiday Assignment





### DAVians, you have ample of time to learn and discover new things.



We, at DAV, understand it very well that our students need to be understood and heard through their creativity and work. So, we have designed holiday assignments that are creative, simple and informative but interesting as well, so that our Davian's love to spend their time in completing it.

The objective of holiday's homework is to enable our students work independently to improve their academic skills and also to engage students in a productive manner.

Here are few suggestions for parents:-

- Make sure that you are spending quality time with your ward. It is very important to keep them rooted and well cultured.
- Giving them small responsibilities in household chores will aid them to be independent.
- Teach them the importance of moral values in their life.
- Motivate them to read good story books, newspaper, watch news in English.
- Encourage them to do one handwriting page each of English and Hindi daily. So, make these holidays memorable for them by providing a nurtured and stimulated environment at home which is full of fun, excitement, and learning.







#### Please note:

- Written homework is to be done in scrap book according to the instructions.
- Allow them to complete homework on their own under your guidance.
- Use sustainable resources and try to do minimal wastage of stationery materials.

Holiday Assignment is an interesting way to utilize our young Davians time in the most fruitful way.

"The pursuit of knowledge (jnan), wisdom (pragyaa) and truth (satya) was always considered in Indian thought and philosophy as the highest human goal."


DAV family wishes you all a fun filled, safe and healthy holiday ahead.

Regards,

Mr. A.K. Sharma

Principal







The English Treasure Chest


\* First, find and decorate a box
that will become the treasure
chest.

\* Find and collect small objects such as pebbles, shells, small pieces of wood, dried leaves and any other objects big enough to be written on but small enough to fit into the treasure chest.

\* Make flash cards of your favourite story.

Write half page cursive handwriting daily.









1मेरी कहानी - चित्रों के साथ (चित्रकथा)

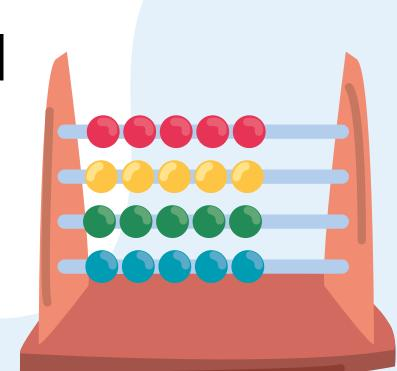
कार्यः एक छोटी सी कहानी लिखो और हर दृश्य का चित्र भी बनाओ। कहानी में नैतिक शिक्षा (ल्ण्स्स्स) होनी चाहिए।

2 शब्द खोज पहेली\*- फलों, जानवरों रंगों या त्योहारों से संबंधित 2-2 शब्दों की खोज पहेली बनाएँ।

3.\*साक्षात्कार गतिविधि\*- अपने दादी/ नानी से गर्मियों में उनके बचपन के अनुभव पूछकर 5 बातें ए4 पेज पर लिखें।

4प्रतिदिन एक पेज सुलेख लिखें।







## MATHS



- Numbers up to 9999:
  - Collect last 4 digits of all your family members phone numbers
  - Arrange them in ascending and descending order.



- Set up a mini home shop with wrappers/items and pretend money.
- Create 3 word problems using buying/selling scenarios.

#### Geometry:

 Use matchsticks or toothpicks to make shapes (triangle, square, rectangle, pentagon, hexagon).

Count and write the sides and corners/vertices of each shape



### SCIENCE



1. Let your creative juices flow..!!!. Create a masterpiece which is a usable item or an artistic presentation from waste material at home.





Take assistance from your parent to complete the activity. The list of the items to be prepared is endless but just a few examples are as follows:- Eg- Pen holder, wall hanging, file folder, bird feeder etc.

Links for the activity -

https://www.youtube.com/watch?
v=kqbVGkYBnk8
https://www.youtube.com/watch?
v=VMM9Pj4H95k








### SCIENCE



2. Find out the names of any 5 trees in your surroundings. Click and paste their pictures. Explain how trees act as eco warriors. (E.g. give oxygen, remove carbon dioxide etc.).









1.Make a beautiful Thanksgiving card for a family member whom you want to thank and mention the reason for your gratitude.

2. Make a beautiful wall hanging related to healthy eating habits showing pictures of healthy food and junk food.

3. Collect pictures of variety of dresses worn in different parts of India and paste them in a file sheet.

4. On the political map of India locate and label all the states and union territories and their Capitals.



## VISUAL ART




Draw a fruit basket with 5 different fruits ( use any colours)



Draw 5 summer dress with attractive colours . ( use different colours and paste any material.)



Paper size A4





Make a beautiful portfolio of your child, you can name it mom's portfolio (pictures with family, spending time with family, actions during school time, activities during school time, achievements in school).

#### Headings

- Introduction
- Hobbies
- Family details
- Achievements
- Certificate details
- Role modal
- Action doing something good at home like helping other,arranging his study room, doing gardening etc





- 1. World Environent Day( June 5): Plant a sapling in your garden and observe its life cycle
- 2. Father's Day (June 16): Spend a special day with him and ask him to share his best memories. draw a few of them on a a4 size paper. I throughout the year.
- 3. World Yoga Day (June 21): Get up early in the morning and celebrate this day. Start the day with yoga and try different poses.